

An exclusive development of 14 three and four-bedroom detached homes

Set in a peaceful corner of Portishead lies Batten's Orchard, a charming development of 14 detached homes. Situated within a quiet cul-de-sac, Batten's Orchard offers a characterful mix of three and four-bedroom family homes, giving you the opportunity to live close to all that Portishead has to offer, while being tucked away from the town centre hustle and bustle.

Homes with character and contemporary living at the core.

Inspired by the surrounding Somerset countryside, Batten's Orchard has been created using Roman tiled roof tiles, cedar cladding and ornamental brickwork, sympathetically blending with the leafy setting while retaining a modern look and feel. A home at Batten's Orchard also brings you space to enjoy outside too. Sweeping bifold doors open to a generous garden at the rear. While a spacious garage and adjoining driveway offer welcome storage and ample parking.

All homes are designed for today's modern lifestyle, making them ideal for a growing family or couples looking for a home with plenty of space to entertain. The interior décor reflects the exterior, and combines both traditional and contemporary features, from the shaker-style kitchens complete with NEFF appliances to sleek bathrooms. Every detail of Batten's Orchard has been considered, making it a far cry from today's homogenous housing estates.



Portishead. Enjoy the best of town, country and coast.

Within the Gordano Valley sits historic Portishead, a charming Victorian town that blends the best of town, country and coastal living, providing incredible views of the Severn Estuary and the Welsh coastline beyond while remaining conveniently close to the City of Bristol and surrounding areas.

From the recently completed marina development and its stylish mix of waterfront cafés, bars and restaurants to the convivial town centre, Portishead combines a rich historic past with modern-day culture. Its vibrant high street lined with colourful flower beds and hanging baskets, is a lovely place to treacherous conditions, which now visit whether you're looking to shop sits on Wyndham Way as a symbol local or fancy a bite to eat. There's of Portishead's history. a wide choice of independent shops, cafés and restaurants, from tasty tapas at Venga to gourmet burgers and salads at the Impero Lounge - there's plenty on offer. Other popular shopping haunts include West Hill, Wyndham Way and Harbour Road (home to a large Waitrose supermarket).

For a more relaxed experience, take a stroll along the marina and whatever time of day you can stop and enjoy a brunch, lunch, dinner or a quick G&T at one of the fashionable favourites such

as La Marina, Hall & Woodhouse, Bottelino's or Aqua Italia.

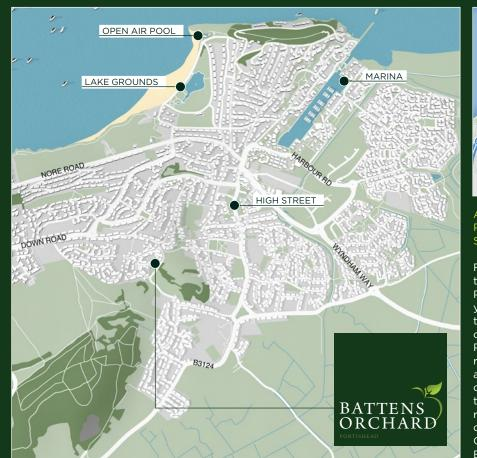
To experience a touch of local history, head to Portishead's seafront promenade and see the original Battery Point bell, used in the lighthouse to warn sailors of

Another popular spot is Portishead Lake Grounds. From families taking picnics to locals playing tennis or cricket at the local facilities, there's plenty to see and do. The lake itself offers an ideal opportunity to feed the ducks or take out a rowing boat. The Lake Grounds is also home to an open-air lido, complete with sun terraces - extremely popular when the sun shines. Another popular pursuit in fine weather is a walk along Clevedon Coast Path or a trip to the Gordano Valley Nature



Other Portishead attractions include Parish Wharf Leisure centre, a large community leisure complex, as well as a mix of independent gyms, spin studios, fitness centres and a golf course. Portishead Town Football Club, in Bristol Road, is home to many teams, both junior and senior, and Gordano Rugby Club sits just outside Portishead. As do attractions such as Noah's Ark Zoo Farm and the National Trust's Tyntesfield Estate.

Along with highly rated secondary schools, close proximity to Bristol and attractions including the Ashton Court Estate, as well as excellent connections to the M5 and access to Bristol International Airport, Portishead is increasingly becoming an extremely popular place to live, offering something for everybody - from the young to young at heart.





Address: 13-32 Elm Walk, Portishead, Bristol SatNav Postcode: BS20 6SU

From the motorway roundabout of the M5 (junction 19) take the A369/Portbury Hundred to Portishead. As you enter the town continue across the next two roundabouts staying on Wyndham Way. Take a left onto Portishead High Street and at the mini roundabout opposite HSBC Bank take a right up the hill on Combe Road, continuing onto Avon Way and taking the left onto Rippleside. At the next roundabout continue straight across onto St Mary's Park Road. Batten's Orchard is situated at the end of Elm Walk



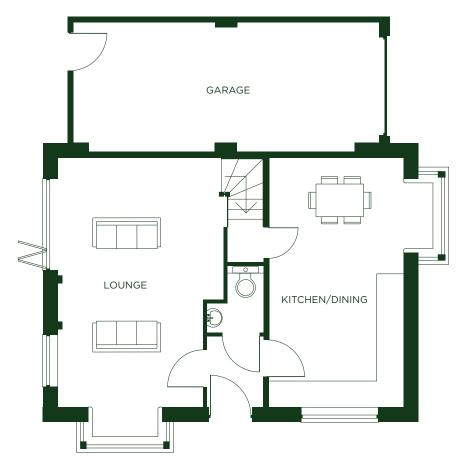
ST MARY'S ROAD

6

THE ALFRISTON

A THREE BEDROOM DETACHED HOME

PLOT 1



GROUND FLOOR

 LOUNGE AREA
 6168mm x 3357mm
 20'2" x 11'0"

 KITCHEN/DINING
 5680mm x 3075mm
 18'7" x 10'1"

 GARAGE
 7000mm x 2950mm
 22'11" x 9'8"



FIRST FLOOR

 MASTER BEDROOM
 3723mm x 3757mm
 12'2" x 11'0"

 BEDROOM 2
 3792mm x 2717mm
 12'5" x 8'10"

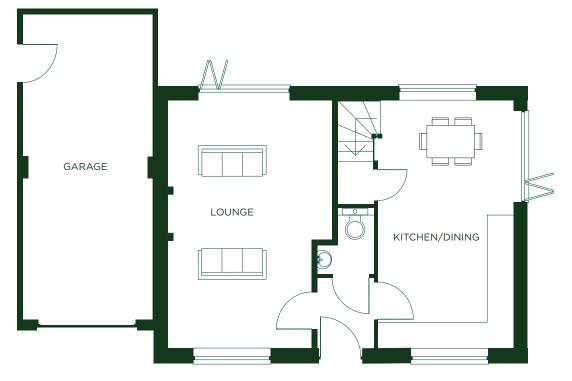
 BEDROOM 3
 2900mm x 2647mm
 9'6" x 8'8"



THE ALFRISTON

A THREE BEDROOM DETACHED HOME

PLOT 12

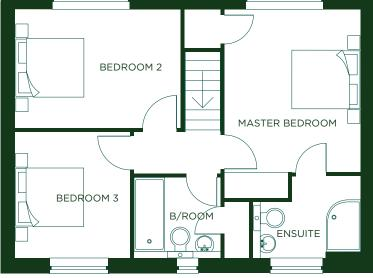


GROUND FLOOR

 LOUNGE AREA
 5680mm x 3755mm
 18'7" x 12'3"

 KITCHEN/DINING
 5680mm x 3078mm
 18'7" x 10'1"

 GARAGE
 7000mm x 3000mm
 22'11" x 9'10"




FIRST FLOOR

 MASTER BEDROOM
 3723mm x 3112mm
 12'2" x 10'2"

 BEDROOM 2
 3792mm x 2717mm
 12'5" x 8'10"

 BEDROOM 3
 2900mm x 2647mm
 9'6" x 8'8"



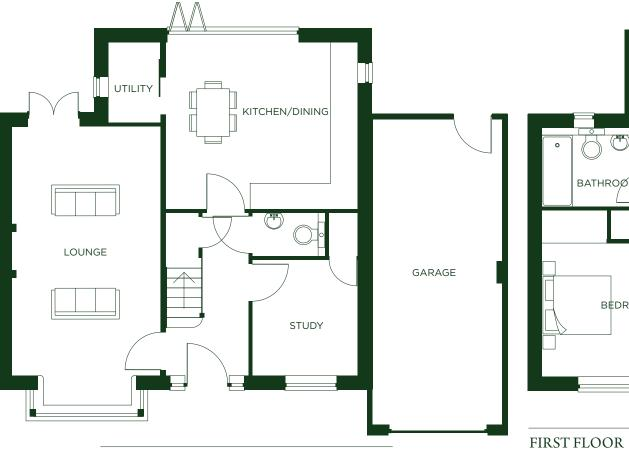




THE BELMONT

A FOUR BEDROOM DETACHED HOME

PLOT 2



BEDROOM 4 MASTER BEDROOM BEDROOM 2 BEDROOM 3

GROUND FLOOR

 LOUNGE AREA
 6168mm x 3401mm
 20'2" x 11'1"

 KITCHEN/DINING
 4380mm x 3819mm
 14'4" x 12'6"

 GARAGE
 7000mm x 3000mm
 22'11" x 9'10"

 MASTER BEDROOM
 3448mm x 3421mm
 11'3" x 11'2"

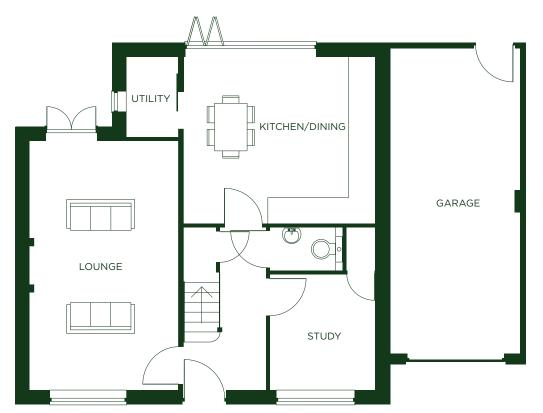
 BEDROOM 2
 3438mm x 2929mm
 11'3" x 9'7"

BEDROOM 3 3462mm x 2719mm 11'4" x 8'11" BEDROOM 4 2731mm x 2196mm 8'11" x 7'2"

THE BELMONT

A FOUR BEDROOM DETACHED HOME

PLOT 4

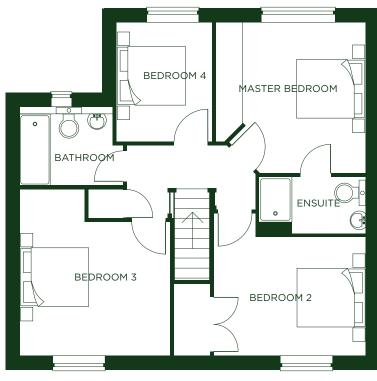


GROUND FLOOR

 LOUNGE AREA
 5680mm x 3401mm
 10'1" x 11'1"

 KITCHEN/DINING
 4380mm x 3819mm
 14'4" x 12'6"

 GARAGE
 7000mm x 3000mm
 22'11" x 9'10"



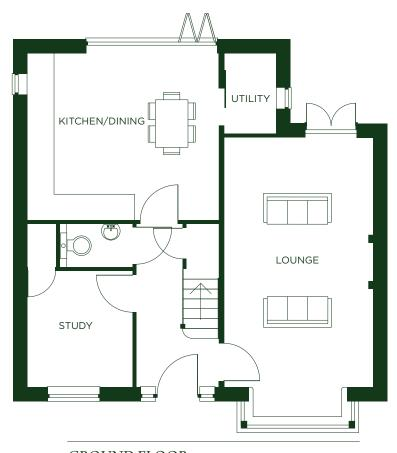
FIRST FLOOR

3448mm x 3421mm	11'3" x 11'2"
3438mm x 2929mm	11'3" x 9'7"
3462mm x 2719mm	11'4" x 8'11"
2731mm x 2196mm	8'11" x 7'2"
	3462mm x 2719mm

THE BELMONT

A FOUR BEDROOM DETACHED HOME

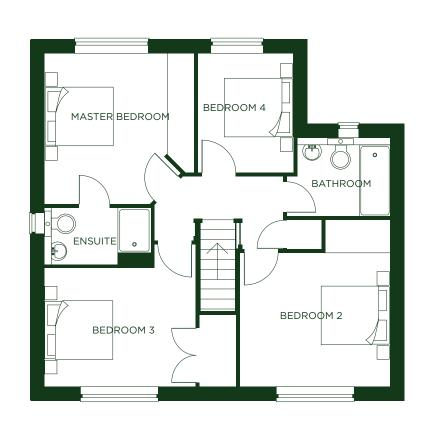
PLOTS 5 & 11



GROUND FLOOR

LOUNGE AREA	6168mm x 3401mm	20'2" x 11'1"
KITCHEN/DINING	4380mm x 3819mm	14'4" x 12'6
GARAGE P5	7000mm x 3000mm	22'11" x 9'10
GARAGE P11	6000mm x 3000mm	19'12" x 9'10

Plots 5 & 11 have detached garages.



FIRST FLOOR

MASTER BEDROOM	3448mm x 3421mm	11'3" x 11'2"
BEDROOM 2	3438mm x 2929mm	11'3" x 9'7"
BEDROOM 3	3462mm x 2719mm	11'4" x 8'11"
BEDROOM 4	2731mm x 2196mm	8'11" x 7'2"

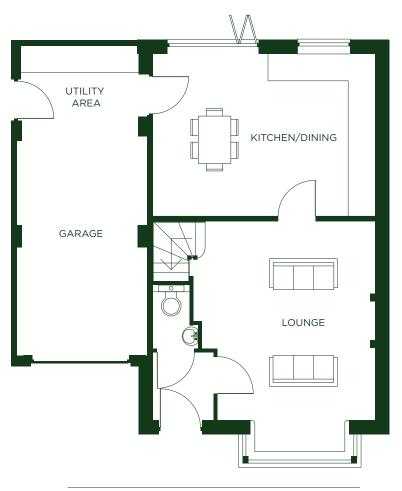
16



THE FELTHAM

A THREE BEDROOM DETACHED HOME

PLOTS 3, 6, 7, 8, & 10

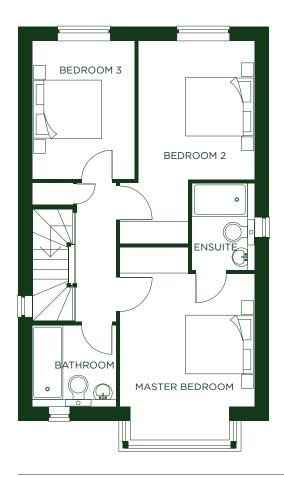


GROUND FLOOR

 LOUNGE AREA
 5063mm x 4157mm
 16'7" x 13'7"

 KITCHEN/DINING
 5070mm x 3700mm
 16'7" x 12'1"

 GARAGE
 7000mm x 2950mm
 22'11" x 9'8"



FIRST FLOOR

 MASTER BEDROOM
 3082mm x 3037mm
 10'1" x 9'11"

 BEDROOM 2
 3164mm x 2667mm
 10'4" x 8'9"

 BEDROOM 3
 2340mm x 3164mm
 7'8" x 10'4"

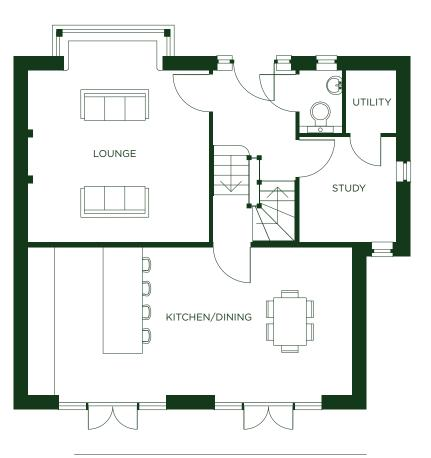




THE KENTISH

A FOUR BEDROOM DETACHED HOME

PLOT 13



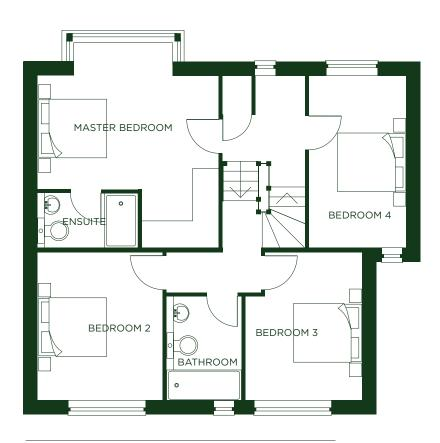
GROUND FLOOR

 LOUNGE AREA
 4130mm x 3923mm
 13'6" x 12'10"

 KITCHEN/DINING
 7380mm x 3370mm
 24'2" x 11'0"

 GARAGE
 7000mm x 3000mm
 22'11" x 9'10"

Plot 13 has a detached garage and two parking spaces.



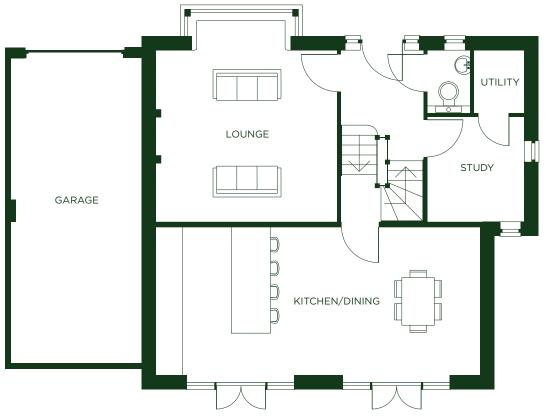
FIRST FLOOR

MASTER BEDROOM	4127mm x 3923mm	13'6" x 12'10'
BEDROOM 2	2861mm x 2495mm	9'4" x 8'2"
BEDROOM 3	3370mm x 2224mm	11'0" x 7'3"
BEDROOM 4	3923mm x 2224mm	12'10" x 7'3"

THE KENTISH

A FOUR BEDROOM DETACHED HOME

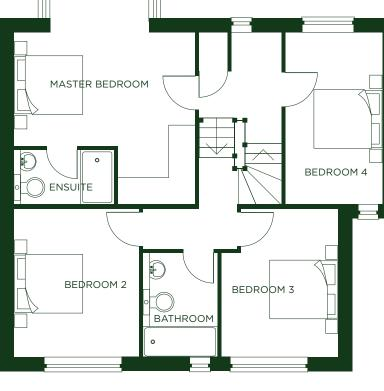
PLOT 14




FIRST FLOOR

GROUND FLOOR

LOUNGE AREA 4130mm x 3923mm 13'6" x 12'10" **KITCHEN/DINING** 7380mm x 3370mm 24'2" x 11'0" GARAGE 7000mm x 3000mm 22'11" x 9'10"



MASTER BEDROOM 4130mm x 3923mm 13'6" x 12'10" BEDROOM 2 2861mm x 2495mm 9'4" x 8'2" BEDROOM 3 3370mm x 2224mm 11'0" x 7'3" BEDROOM 4 3923mm x 2224mm 12'10" x 7'3"

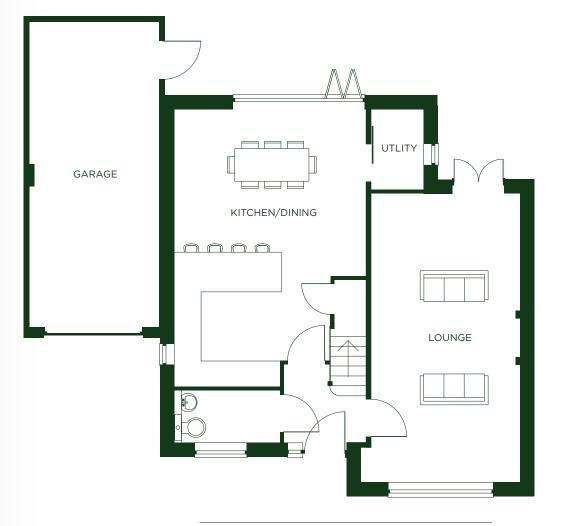




THE MCLELLAN

A FOUR BEDROOM DETACHED HOME

PLOT 9



MASTER BEDRO	OOM DRESSING AREA
BEDROOM 3	BEDROOM 2

GROUND FLOOR

 LOUNGE AREA
 6580mm x 4140mm
 21'7" x 13'6"

 KITCHEN/DINING
 6330mm x 4380mm
 20'9" x 14'4"

 GARAGE
 5070mm x 3700mm
 16'7" x 12'1"

FIRST FLOOR

 MASTER BEDROOM
 4200mm x 2800mm
 13'9" x 9'2"

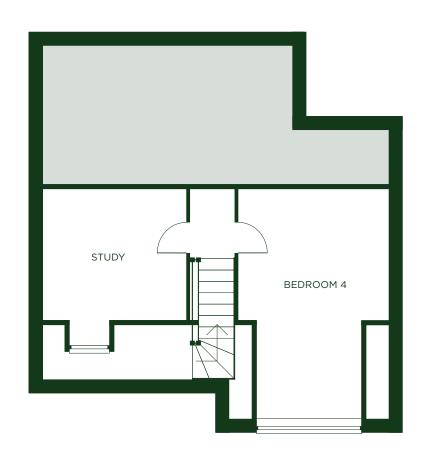
 BEDROOM 2
 4514mm x 3437mm
 14'9" x 11'3"

 BEDROOM 3
 3317mm x 2417mm
 10'10" x 7'11"

THE MCLELLAN

A FOUR BEDROOM DETACHED HOME

PLOT 9



FIRST FLOOR

 BEDROOM 4
 5240mm x 3437mm
 17'2" x 11'3"

 STUDY
 3282mm x 3000mm
 10'9" x 9'10"





Quality and specification detail taken to a new level.

KITCHENS

Bespoke fully fitted modern kitchen (Door colour choice available subject to build)

Quartzform worktops and upstands (Colour choice available subject to build)

Stainless steel Caple sink and mixer tap

Neff double oven

Neff electric hob

Neff built in fridge freezer

Neff cooker hood

Neff dishwasher

Soft closing doors and drawers

BATHROOMS AND ENSUITES

Hansgrohe mixer taps and shower heads

Duravit concealed cistern WC and Geberit flush plate in chrome

Duravit soft close toilet

Chrome heated towel rails

Single drawer vanity units in high shades of stone colour gloss white for bathrooms and ensuites

Merlyn glass shower screens to baths and showers

Porcelanosa contemporary ceramic floor and wall tiles (choice available subject to build)

High quality painted doors

ironmongery

Carpet to bedroom areas and living room if separate.

LED Downlights to ceilings

INTERIOR FINISHES

Brushed stainless steel

Engineered wood flooring generally to living, dining, kitchen & utility areas

Hall and cloakroom to be Porcelanosa tiles

Walls and wood work finished in matt / eggshell emulsion in light

HEATING

Gas central heating

ELECTRICAL

Pre wiring for digital TV and Sky+ to each home

BT telephone to lounge and bedrooms

Mains smoke detectors to hallways and heat detectors to kitchen areas

EXTERNAL

1 or 2 car parking spaces depending on plot number.

WARRANTY

All homes will benefit from a 10 year structural warranty.

Introducing the Professional Team.

Batten's Orchard is a Freemantle Development.

FREEMANTLE DEVELOPMENTS

Freemantle Developments is a privately owned Property Development Company based in Clifton, Bristol. Founded in 2002, Freemantle has established a reputation for innovation in residential property development. This is reflected in a portfolio of truly outstanding developments - 42 to date.

This experience, combined with their dynamic approach, has made Freemantle one of the region's leading property developers..

Visit freemantledevelopments.co.uk

DAVID CAHILL - ARCHITECT

JOSEPH KING INTERIORS - INTERIOR DESIGN

V STAR INDUSTRIES LIMITED - CONTRACTORS

FOR ALL ENQUIRIES:



steven@stevensmithhomes.co.uk stevensmithhomes.co.uk 01275 877771



Whilst every effort has been made to ensure accuracy, this brochure has been produced for illustrative purposes only. Information contained herein is provided for guidance and will not form any part of any contract or constitute any offer, representation or warranty. All areas, measurements, layouts and distances are referred to as a guide only. Room dimensions have tolerances and should not be used to determine measurements for appliances or items of furniture. For the purposes of the Consumer Protection from Unfair Trading Regulations 2008, Freemantle Capital (Battens Orchard) Ltd reserves the right to alter and amend specifications and layouts without notice. All photographs and artists' impressions depict typical Freemantle Capital (Battens Orchard) Ltd showhomes/layouts and are not necessarily plot specific. Prior to reserving, all matters should be raised and confirmed with the acting Sales Advisors.